


V1100

BODY-WORN CAMERA FOR AIRPORT SECURITY OFFICERS





THE VT100 SOLUTION

The VT100 body-worn camera is an essential piece of equipment for airport security personnel.

Its presence can help to de-escalate confrontational situations, and if a prosecution becomes necessary, its footage can provide clear evidence to protect your security team against false accusations.

The camera is equipped with a range of security features to protect staff and preserve customer privacy.

It is lightweight and can easily be attached to any uniform using a variety of mounting options.



AIRPORT SECURITY STAFF USE CASE



STEP 1: ASSIGNING THE CAMERA

The airport security officer scans their RFID card at the start of their shift. The VideoManager system assigns a VT100 body-worn camera to the officer, which identifies itself in the docking station with a solid red LED. From this point on, all footage captured on the VT100 will be assigned to the officer.



STEP 2: WEARING THE CAMERA

The officer wears the VT100 throughout their shift. The camera will be in standby mode, and will not record unless it is triggered. It is lightweight and can be easily attached to most types of uniform.



STEP 3: RESPONDING TO AN INCIDENT

If the officer becomes involved in an escalated situation that cannot be quickly resolved, they warn the member of the public that they are activating their body-worn camera. Recording is activated by pressing the record button on the VT100, resulting in video and audio being immediately captured. Optionally it can trigger an alert at the security centre and stream video over Wi-Fi®.



STEP 4: RETURNING THE CAMERA

At the end of the shift, the security officer returns the VT100 to its docking station. All stored footage is offloaded to VideoManager, and erased from the camera. The VT100 is un-assigned from the officer, and its battery is charged.




STEP 5: REVIEWING THE FOOTAGE

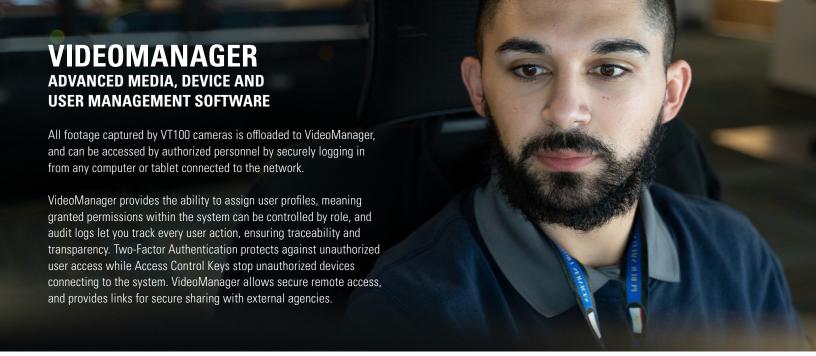
The video files are stored securely within the VideoManager software system, ready for an authorized user to review. Optionally, the footage can be reviewed on the VMS system, alongside associated footage from fixed security cameras.



STEP 6: TAGGING AS EVIDENCE

Footage can be tagged as evidence for future use or for training purposes. It will be retained as an 'incident' and all other footage will be systematically deleted as required. Incidents can be audited centrally, and securely shared.





HARDWARE

This complete body-worn camera solution allows managers to review footage, monitor camera usage and review recorded incidents from any location. The following list of hardware is recommended in order to set up an airport-wide system roll-out. Please note that a software licence is required in addition to the following hardware.

VT100 SOLUTION FOR AIRPORT SECURITY

VT100 Camera(s) and Mounts

14-Port Dock (1 for Every 14 Cameras)

DockController (1 for Every 6 Docks)

MicroServer (1)

RFID Reader

PC Situated Within the Network for Footage Review

Optional Customized ID Card

Optional Lanyard



For more information, please visit: www.motorolasolutions.com/vt100

